

ELEVATED COMMERCIAL FLEX SPACE FOR LEASE

2.99 ACRES WITH 227' OF FRONTAGE ON ENTERPRISE WAY 2540 & 2544 ENTERPRISE WAY, KELOWNA BC





COMMERCIAL

THE OPPORTUNITY

Stunning Industrial-Style Office Suites in High-Traffic Location.

2540 Enterprise Way, a brand-new development by Worman Commercial with available office suites from 939 square feet. Each office includes large windows with views of the Okanagan valley allowing for plenty of natural light in a space with 14' ceilings.

2540 Enterprise Way is home to a variety of business' including the new Iron Nation gym and is situated in the retail centre of the Okanagan which will allow for plenty of nearby amenities for your business' and employee needs.



Unless a building has a story to tell, it's not worth building. Since 1992, we have been working tirelessly to set a new standard for modern construction with enduring features that you won't usually find in similar buildings. Everything we do is designed to enhance our community, our neighborhoods, and provide a meaningful experience for those who spend time in our buildings. Worman buildings have a distinct character that is readily recognized and admired. From the overall concept to the finest detail, we approach all of our projects with the same level of purpose and drive for perfection.

PROPERTY DETAILS



THE OPPORTUNITY

17 commercial units available



MUNICIPAL ADDRESS

Building 1: 2544 Enterprise Way Building 2: 2540 Enterprise Way Kelowna BC



SITE SIZE

2.99 Acres



BUILDING SIZE

Building 1: 44,231 SF (Leaseable) Building 2: 24,905 SF



ZONING

C2



PARKING

162 Stalls, Semi Loading



POSSESSION

Building 1: Available Immediately

Building 2: Fully Leased

BUILDING 1 FEATURES

CEILING HEIGHTS

PARKING

Ground Floor - 25' (13' under mezzanine)

2.5 Stalls per 1000 SF


Second Floor - 8' 11" Third Floor - 15' 6"

- Abundance of glazing for ample natural light
- Excellent Signage
- Front lobby and customer elevator providing access to third floor
- 277' of frontage along Enterprise Way





TURNING IDEAS...INTO REALITY



BUILDING 1 SITE PLAN

MAIN FLOOR & MEZZANINE

UNIT	LEASEABLE AREA		LEASE RATE	
	Main Floor	Mezzanine	Total	
101/116	6,775 SF	3,914 SF	10,669 SF	LEASED
104	1,169 SF	658 SF	1,827 SF	LEASED
105	2,213 SF	1,169 SF	3,382 SF	LEASED
108	1,837 S F	1,156 SF	2,993 SF	LEASED
109	2,618 SF	1,869 SF	4,487 SF	LEASED
112	2,294 SF	1,326 SF	3,620 SF	LEASED
STORAGE/ GARAGE			285 SF	LEASED


LOAD CAPACITY:

Ground floor slab = 500 psf Mezzanine floor = 100 psf Mezzanines can be enclosed if desired.

Suites are combinable for more square footage

Updated March 29, 2023









BUILDING 1 SITE PLAN

THIRD FLOOR


UNIT	LEASEABLE AREA	LEASE RATE
201	9,395 S F	LEASED
210	1,763 SF	\$22
211	939 S F	\$20
212	1,052 SF	LEASED
214	1,052 SF	PENDING
215	939 S F	LEASED
220	2,113 SF	LEASED

LOAD CAPACITY: 3rd floor = 100 psf

Customer elevator to 3rd floor located at front of the building

Access to third floor common washrooms











BUILDING 1











BUILDING 1 THIRD FLOOR









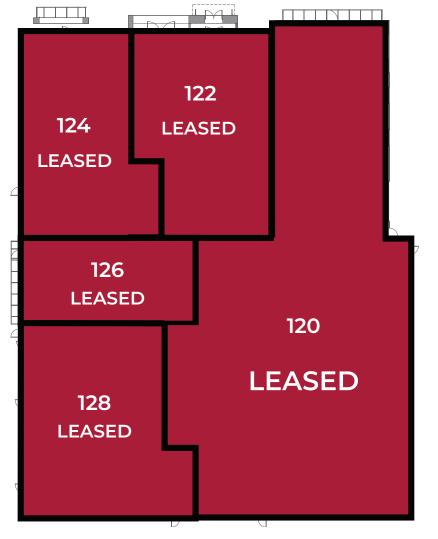


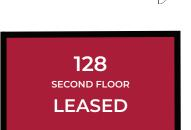
BUILDING 2 SITE PLAN

UNIT	LEASEABLE AREA	LEASE RATE
120	10,671 SF	LEASED
122	3,485 SF	LEASED
124	3,176 SF	LEASED
126	1,898 SF	LEASED
128	3,954 SF - 1st Floor 2,232 SF - 2nd Floor 6,186 SF Total	LEASED

^{*}Suites are combinable for more square footage

ENTERPRISE WAY





HONDA

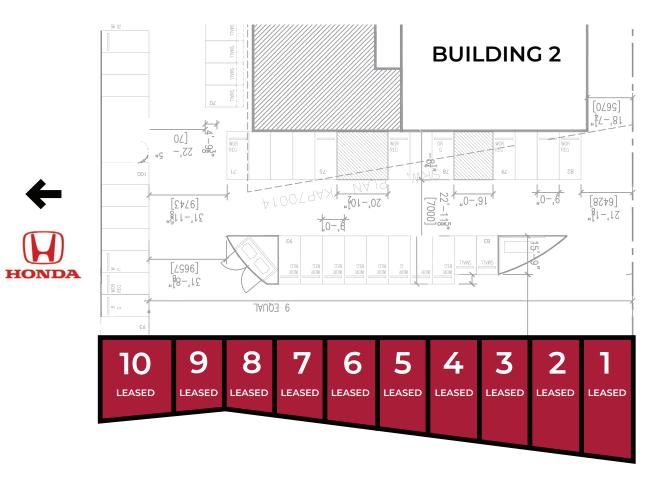




OUTDOOR STORAGE

UNIT	LEASEABLE AREA	MONTHLY LEASE RATE
Unit 1	1,010 SF	LEASED
Unit 2	954 SF	LEASED
Unit 3	898 S F	LEASED
Unit 4	842 SF	LEASED
Unit 5	786 SF	LEASED
Unit 6	760 SF	LEASED
Unit 7	673 SF	LEASED
Unit 8	619 SF	LEASED
Unit 9	626 SF	LEASED
Unit 10	859 SF	LEASED

ENTERPRISE WAY

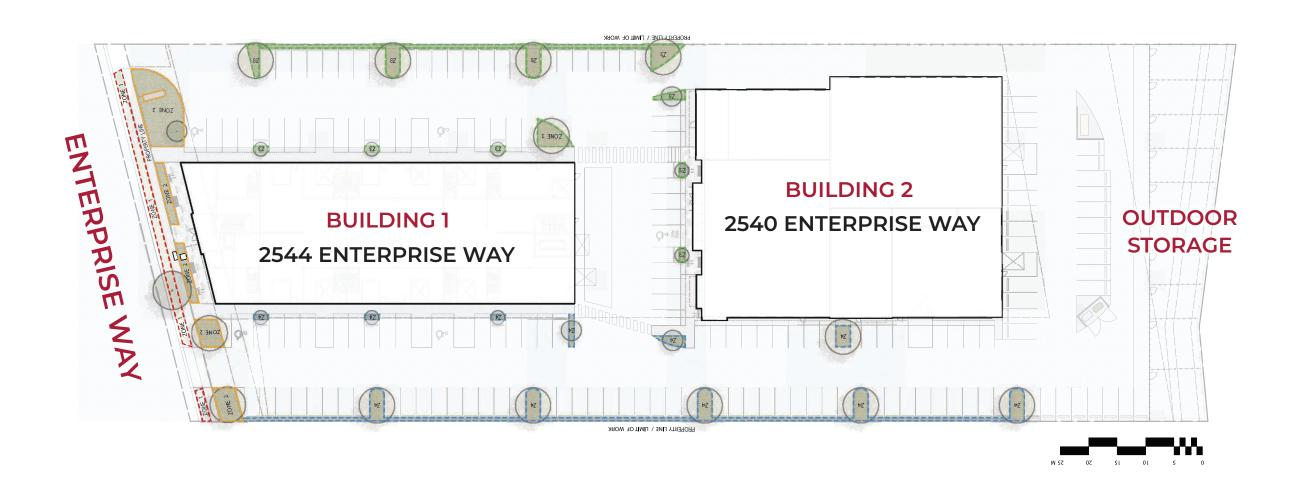






PROPERTY OVERVIEW





KELOWNA'S RETAIL DISTRICT



LOCATION

2540 Enterprise Way is situated in the centre of the largest and busiest retail centers in the Okanagan. Neighbouring noteworthy businesses such as Walmart, Home Depot, HomeSense, Starbucks, Cactus Club, and a wide variety of automotive dealerships, brings a remarkable amount of exposure for any business coming to the area.

DEMOGRAPHICS



POPULATION

3 KM - 36,462 5 KM - 88,146



HOUSEHOLDS

3 KM - 16,017 5 KM - 38,705



AVG. HOUSEHOLD INCOME

3 KM - \$83,200 5 KM - \$85,407



AVERAGE AGE

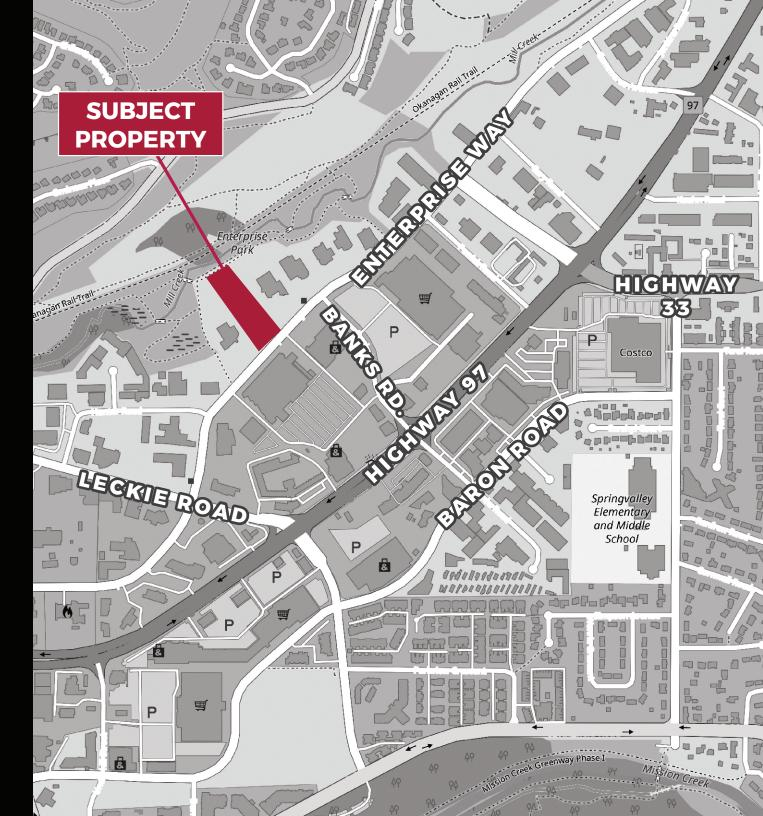
3 KM - 42.6 5 KM - 42.8

TRAFFIC COUNT



19,000+ VEHICLES PER DAY

(2018 TRAFFIC RECORDS)



CONTACT

STEVE LAURSEN

PERSONAL REAL ESTATE CORPORATION

250.808.8101 stevelaursen@rlkcommercial.com www.rlkcommercial.com

ROYAL LEPAGE KELOWNA

COMMERCIAL

NOTE: Dimensions and areas are derived from Architectural Plans and may differ from final survey. Rentable Area includes the cru's usable area plus it's proportionate share of lobbies and hallways.

This disclaimer shall apply to Steve Laursen Personal Real Estate Corporation (PREC*), Royal Lepage Kelowna Real Estate Brokerage, and to all other divisions of the Corporation; to include all employees and independent contractors.

The information set out herein, including, without limitation, any projections, images, opinions, assumptions and estimates obtained from third parties (the "Information") has not been verified by Steve Laursen PREC*, and Royal Lepage Kelowna does not represent, warrant or guarantee the accuracy, correctness and completeness of the Information.

Steve Laursen PREC* does not accept or assume any responsibility or liability, direct or consequential, for the Information or the recipient's reliance upon the Information.

The recipient of the Information should take such steps as the recipient may deem necessary to verify the Information prior to placing any reliance upon the Information. The Information may change and any property described in the Information may be withdrawn from the market at any time without notice or obligation to the recipient from Steve Laursen PREC*.

Steve Laursen PREC* and the Royal Lepage Kelowna logo are the service marks of Steve Laursen PREC* and Royal Lepage Kelowna.
Limited and/or its affiliated or related companies in other countries. All other marks displayed on this document are the property of their respective owners.

All Rights Reserved.

2540 & 2544=== ENTERPRISE

Developed by
Worman Commercial

