2540 & 2544 ENTERPRISE

PROJECT BY:





ELEVATED COMMERCIAL FLEX SPACE FOR LEASE

2.99 ACRES WITH 227' OF FRONTAGE ON ENTERPRISE WAY 2540 & 2544 ENTERPRISE WAY, KELOWNA BC





THE OPPORTUNITY

Worman is excited to elevated COMMERCIAL flex space! This project will add industrial/ commercial lease space to this high profile location. "Elevate" means bringing the same keen eye to the architectural design as we do to our other projects. It means thoughtfully expanding and creating an entirely new structure to enhance the properties function and aesthetic appeal.

TIMELESS DESIGN. MODERN INNOVATION. WORMAN WORMAN DEVELOPMENT.

Unless a building has a story to tell, it's not worth building. Since 1992, we have been working tirelessly to set a new standard for modern construction with enduring features that you won't usually find in similar buildings. Everything we do is designed to enhance our community, our neighborhoods, and provide a meaningful experience for those who spend time in our buildings. Worman buildings have a distinct character that is readily recognized and admired. From the overall concept to the finest detail, we approach all of our projects with the same level of purpose and drive for perfection.

PROPERTY DETAILS

THE OPPORTUNITY

17 commercial units available

MUNICIPAL ADDRESS

Building 1: 2544 Enterprise Way Building 2: 2540 Enterprise Way Kelowna BC

SITE SIZE

2.99 Acres

BUILDING SIZE

Building 1: 44,231 SF (Leaseable) Building 2: 24,905 SF

ZONING $|\uparrow|$ C2

POSSESSION

Building 1: Available Immediately Building 2: Available Immediately

BUILDING 1 FEATURES

CEILING HEIGHTS

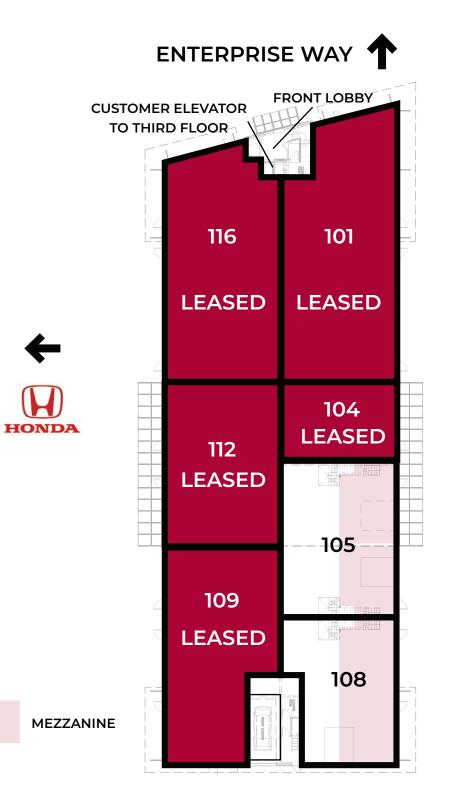
PARKING

Ground Floor - 25' (13' under mezzanine) Second Floor - 8' 11" Third Floor - 15' 6" 2.5 Stalls per 1000 SF

- Abundance of glazing for ample natural light
- Excellent Signage
- Front lobby and customer elevator providing access to third floor
- 277' of frontage along Enterprise Way







BUILDING 1 SITE PLAN MAIN FLOOR & MEZZANINE

UNIT	LE	ASEABLE ARE	Α	LEASE RATE
	Main Floor	Mezzanine	Total	
101/116	6,775 SF	3,914 SF	10,669 SF	LEASED
104	1,169 SF	658 SF	1,827 SF	LEASED
105	2,213 SF	1,169 SF	3,382 SF	\$20
108	1,837 SF	1,156 SF	2,993 SF	\$21
109	2,618 SF	1,869 SF	4,487 SF	LEASED
112	2,294 SF	1,326 SF	3,620 SF	LEASED

LOAD CAPACITY: Ground floor slab = 500 psf Mezzanine floor = 100 psf

Mezzanines can be enclosed if desired. Suites are combinable for more square footage Updated December 13, 2022


BUILDING 1 SITE PLAN

THIRD FLOOR

UNIT	LEASEABLE AREA	LEASE RATE
201	9,395 SF	LEASED
210	1,763 SF	\$22
211	939 SF	\$20
212	1,052 SF	LEASED
214	1,052 SF	\$20
215	939 SF	\$20
220	2,113 SF	\$24

LOAD CAPACITY: 3rd floor = 100 psf





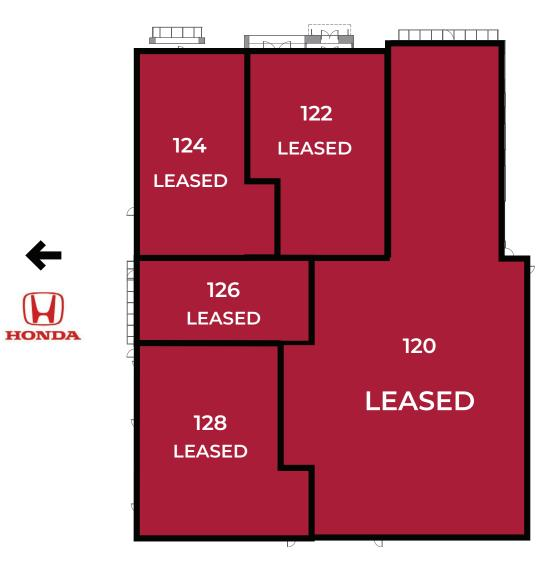


BUILDING 2 SITE PLAN

UNIT	LEASEABLE AREA	LEASE RATE
120	10,671 SF	LEASED
122	3,485 SF	LEASED
124	3,176 SF	LEASED
126	1,898 SF	LEASED
128	3,954 SF - 1st Floor 2,232 SF - 2nd Floor 6,186 SF Total	LEASED

*Suites are combinable for more square footage

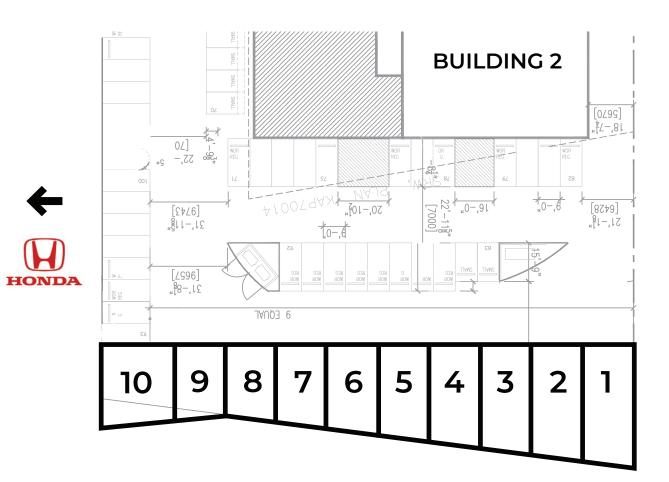




128 SECOND FLOOR LEASED

←



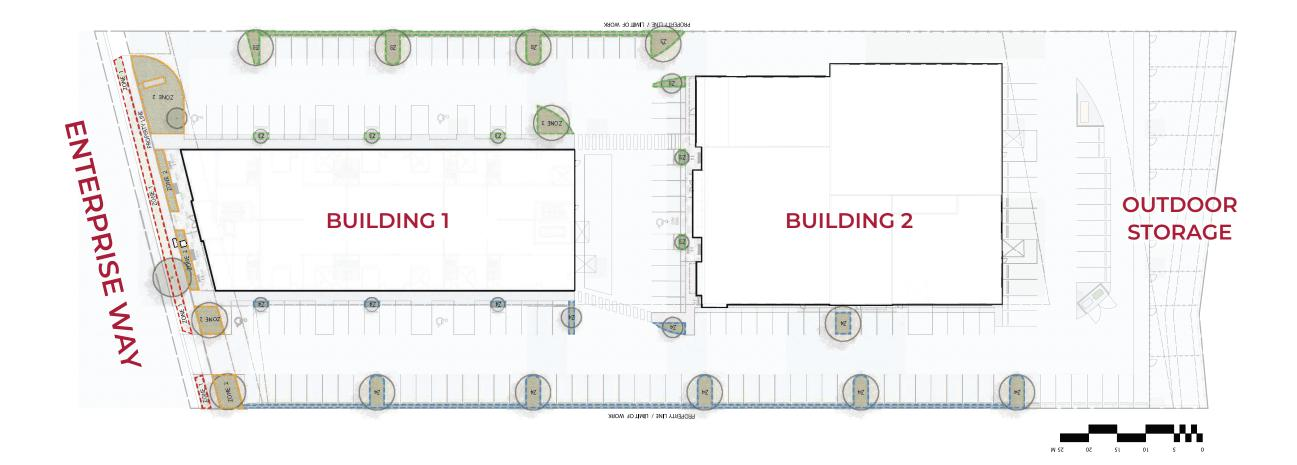


OUTDOOR STORAGE

UNIT	LEASEABLE AREA	MONTHLY LEASE RATE
Unit 1	1,010 SF	\$650
Unit 2	954 SF	\$600
Unit 3	898 SF	\$550
Unit 4	842 SF	\$520
Unit 5	786 SF	\$500
Unit 6	760 SF	\$500
Unit 7	673 SF	\$450
Unit 8	619 SF	\$400
Unit 9	626 SF	\$400
Unit 10	859 SF	\$600

PROPERTY OVERVIEW

2540 & 2544 ENTERPRISE





INDUSTRIAL. COMMERCIAL. INVESTMENT REAL ESTATE

KELOWNA'S RETAIL DISTRICT



LOCATION

2540 Enterprise Way is situated in the centre of the largest and busiest retail centers in the Okanagan. Neighbouring noteworthy businesses such as Walmart, Home Depot, HomeSense, Starbucks, Cactus Club, and a wide variety of automotive dealerships, brings a remarkable amount of exposure for any business coming to the area.

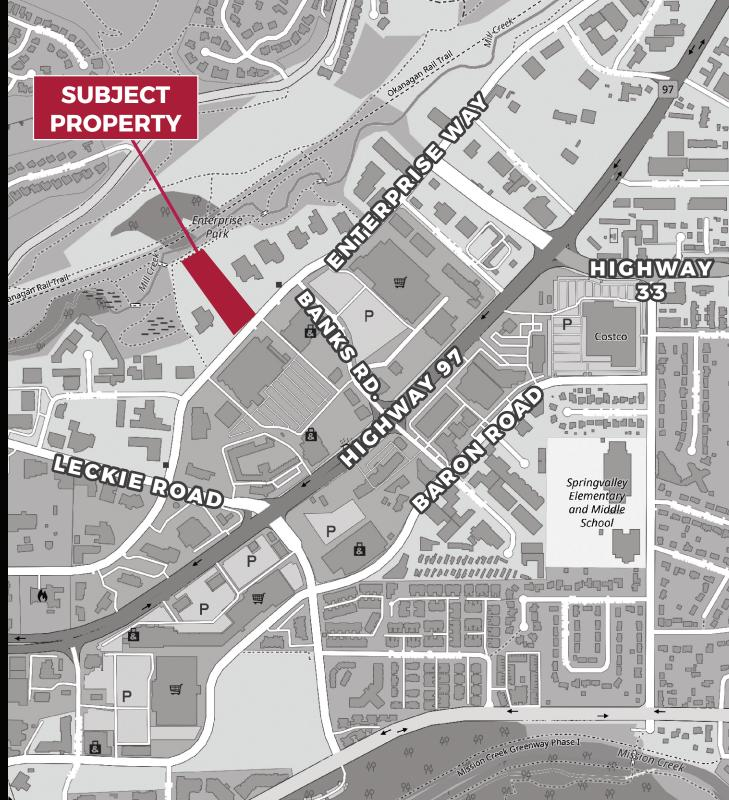
DEMOGRAPHICS



TRAFFIC COUNT



19,000+ VEHICLES PER DAY (2018 TRAFFIC RECORDS)



CONTACT

STEVE LAURSEN

PERSONAL REAL ESTATE CORPORATION

250.808.8101 stevelaursen@rlkcommercial.com www.rlkcommercial.com

ROYAL LEPAGE KELOWNA COMMERCIAL

2540 & 2544 ENTERPRISE

Developed by Worman Commercial

WORMAN

NOTE: Dimensions and areas are derived from Architectural Plans and may differ from final survey. Rentable Area includes the cru's usable area plus it's proportionate share of lobbies and hallways.

This disclaimer shall apply to Steve Laursen Personal Real Estate Corporation (PREC*), Royal Lepage Kelowna Real Estate Brokerage, and to all other divisions of the Corporation; to include all employees and independent contractors.

The information set out herein, including, without limitation, any projections, images, opinions, assumptions and estimates obtained from third parties (the "Information") has not been verified by Steve Laursen PREC*, and Royal Lepage Kelowna does not represent, warrant or guarantee the accuracy, correctness and completeness of the Information.

Steve Laursen PREC* does not accept or assume any responsibility or liability, direct or consequential, for the Information or the recipient's reliance upon the Information. The recipient of the Information should take such steps as the recipient may deem necessary to verify the Information prior to placing any reliance upon the Information. The Information may change and any property described in the Information may be withdrawn from the market at any time without notice or obligation to the recipient from Steve Laursen PREC*.

Steve Laursen PREC^{*} and the Royal Lepage Kelowna logo are the service marks of Steve Laursen PREC^{*} and Royal Lepage Kelowna. Limited and/or its affiliated or related companies in other countries. All other marks displayed on this document are the property of their respective owners.

All Rights Reserved.